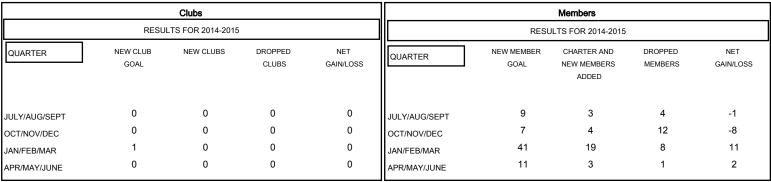


## MONTHLY MEMBERSHIP PROGRESS REPORT

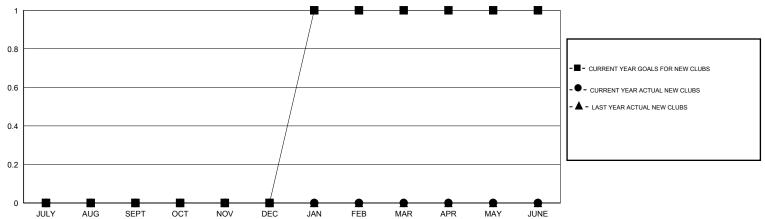
District 39 E

Results as of: 4/30/2015

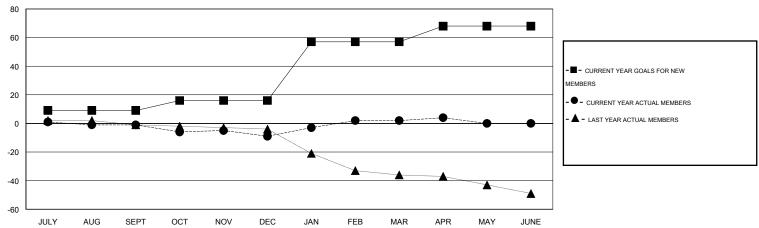




## GOALS AND ACTUAL NEW CLUBS CUMULATIVE



## GOALS AND ACTUAL MEMBERS CUMULATIVE



DROPPED CLUBS: 0		10 CLUBS OF 26 ADDED 1 OR MORE NEW MEMBERS	GENDER DISTRIBUTION  MALE 293 (62.88%)  FEMALE 173 (37.12%)		
DROPPED MEMBERS			LIVIALE		
DECEASED CLUB CANCELLED	4 0	CLICK HERE FOR HEALTH ASSESSMENT DATA	FAMILY UNIT MEMBERS		142
OTHER	21		HEAD OF HOUSEHOLD		67
TOTAL	25		NON-HEAD OF HOUSEHOLD		75